



2011 Census outputs and dissemination

April 2012

Welcome and introductions

- Domestics
- A big thank you for your continued support
- What you can expect from the day

Introduction and overview

Census Outputs

Dissemination

Workshop

Summary & conclusions

Agenda for the day

- Welcome and overview
- Census outputs
- Census outputs dissemination

-----Break-----

-----Lunch------

-----Break-----

- Workshop on census outputs & dissemination
- Workshop feedback
- Summary and conclusions

What are we going to share with you today?

- Progress on activity to process, analyse, quality assure and publish the data
- Further information on census outputs & geographies
- Planned methods of data dissemination
- Continuing census engagement and communications to support the outputs

Census Outputs

Dissemination

Workshop

What would we like from you today?

- Feedback on our plans
- Share your plans and ideas for exploiting census outputs
- Think about how you can further promote the use of census results in your world
- Learn from each other

Thank you in anticipation

Objectives of the 2011 Census (1)

<u>Data quality</u>

- To provide accurate population estimates;
 - National population estimate within +/- 0.2% of the truth*
 On target
 - All LA level population estimates within +/- 3% of the truth*
 On target
 - National response rate of 94% or better On target
 - All LAs have a response rate of 80% or better On target
- To provide accurate population characteristics
 - On target

* with a 95% confidence interval

Census Outputs

Objectives of the 2011 Census (2)

Meeting user needs

- To provide outputs and delivery mechanisms that meet user needs and ensure confidence in the results - On target
 - Quality of the results
 - Timeliness
 - Accessibility and awareness
 - Supporting information, (e.g. metadata)
 - UK coherence

Objectives of the 2011 Census (3)

Security and confidentiality

- To protect, and be seen to protect, confidential personal census information On target
 - Independent review to endorse security and confidentiality arrangements

Value for money

- To provide value for money On target
 - Independent review to confirm the census delivered the identified benefits within budget

Headlines

- All data capture, coding and Census/CCS matching complete
- Further processing and QA continues
- QA panels sitting on a regular basis
- Shredding & pulping of 2000 tonnes of questionnaires underway
- 2011 Census outputs prospectus published
- Development of dissemination tools underway
- 1st release scheduled for July



Introduction and overview

Census Outputs

Dissemination

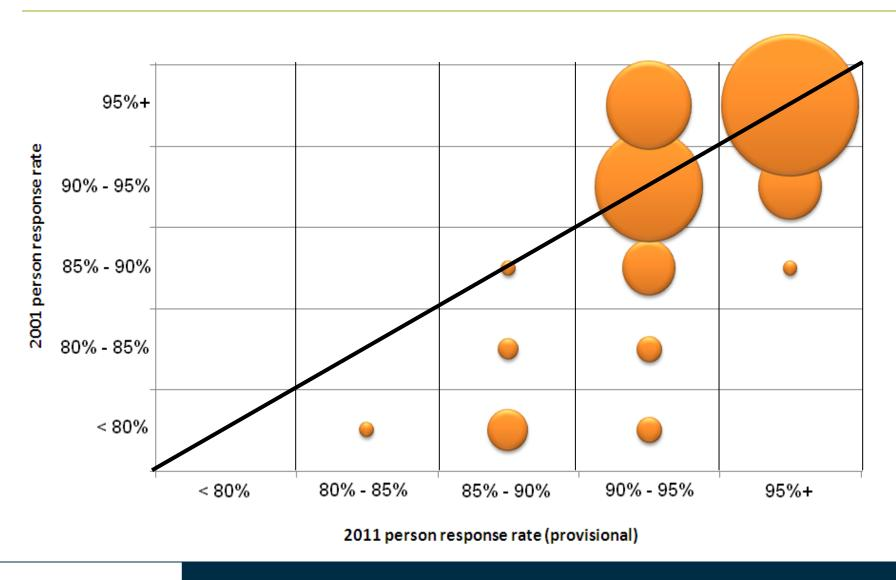
Workshop

Data Quality

- We wanted:
 - Better response in most challenging areas
 - Reduce variability in response
 - The forms to be filled in well
 - The data to be captured/coded well
 - To understand differences between census and other sources

Data Quality

- Response rate comparison: 2001 vs provisional 2011



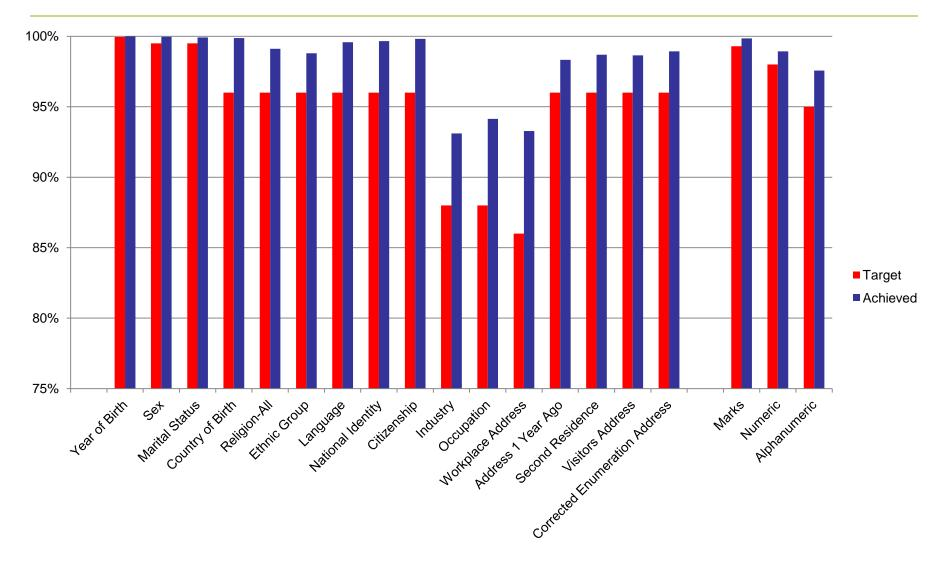
Introduction and overview

Census Outputs

Dissemination

Workshop

Data QualityCapture and coding accuracy

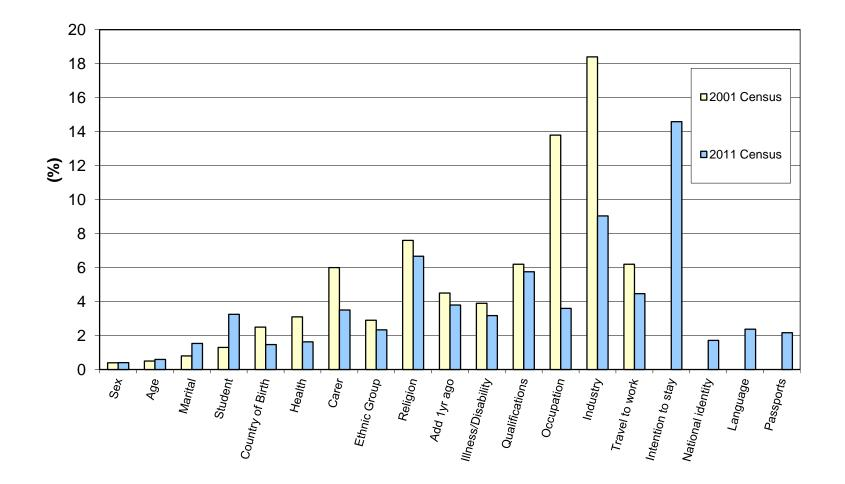


Census Outputs

Dissemination

Workshop

Data Quality - Item non response



Introduction and overview

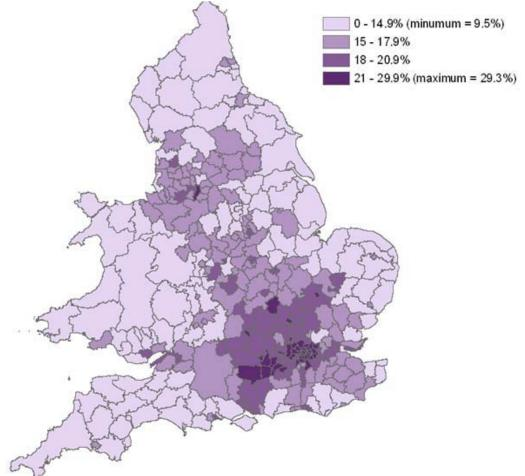
Census Outputs

Dissemination

Workshop

Summary & conclusions

Internet questionnaire completion response



Full breakdown available at

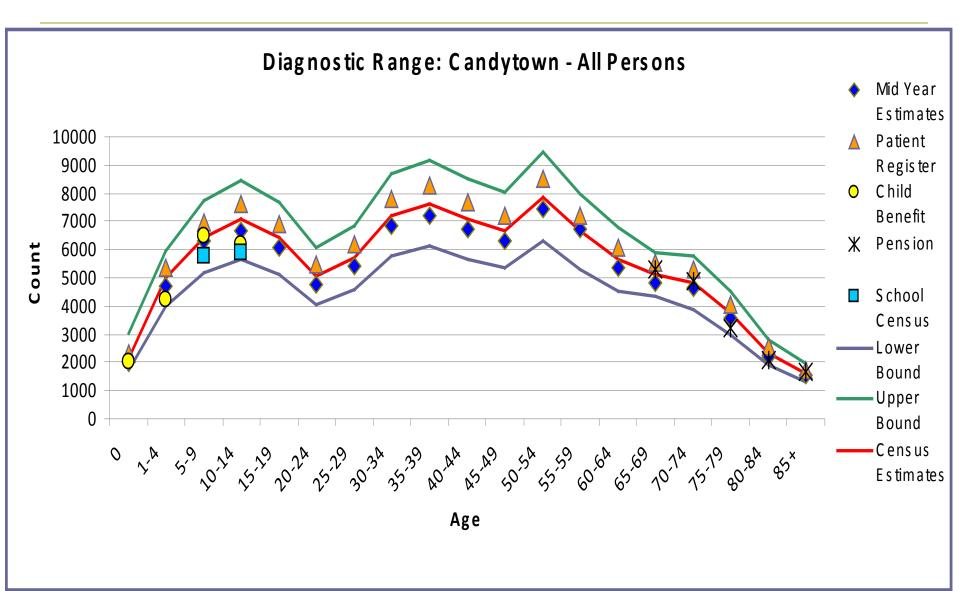
http://www.ons.gov.uk/ons/guide-method/census/2011/the-2011-census/the-2011-census-project/2011-census-updates-and-evaluation-reports/index.html

Census Outputs

Dissemination

Workshop

Example of Age/Sex Tolerance



Census Outputs

- 2011 Census outputs prospectus now released
- On target for 1st release, (England & Wales), in July 2012
- Information pack will be provided with 1st release to support population estimates
- Prospectus available at:

www.ons.gov.uk/ons/guide-method/census/2011/censusdata/2011-census-prospectus/index.html

Analytical Support to Users

- Beyond the basic outputs.....
- Aim to deliver a rolling series of analytical products
 - short stories, themed papers
 - Visualisations
 - Education/tuition/tools
 - Micro data
 - Update Longitudinal Study
 - etc

• High level analysis plans detailed in prospectus

The Analytical Centre for Census

- Key aim is to link and coordinate with:
 - Government departments
 - Local government
 - Academic & research organisations
- A place on the web to promote and share analysis, discuss ideas/developments and learn from others
- Bring together census analysis being done in ONS and outside ONS
- Ongoing consultation

Maximising the benefits of the 2011 Census

The benefits realisation team is working to:

- Maximise the use of the census outputs working with partners to fully exploit the census outputs across all sectors of government, business, academia and communities
- Quantify and monitor the benefits realisation working with partners to catalogue the uses, prepare case studies and place, where possible, an economic value on range of data usage

Census Outputs

Communication & engagement (to support the census outputs)

- QA tutorials, planned for June 2012
- Media launch activities
- Communications toolkit to help partners promote census outputs (text for editorial, case studies, presentations and key uses of stats and benefits etc)
- Census advisory groups planned for Autumn
- Set up online community on "StatsUserNet"
- Conference presentations





2011 Census outputs update

2011 Census outputs and dissemination

- Census outputs consultation process
- Outline of 2011 Census prospectus
- Running order for 2011 Census outputs
- Data visualisation
- Charging policy (commissioned tables)
- How will census outputs be disseminated?
- What tools will be available to access census outputs?
- What's next?

Household (England Office for National Statistics	Questionnaire
	Complete online
Return to: FREEPOST 2011 Census,	Www.census.gov.uk Your personal internet access code is: OR fill in this paper questionnaire and post it back using the pre-paid envelope supplied.
Processing Centre, UK	If your address is incorrect or missing, enter your correct address here:
A message to everyone - act now	
Everyone should be included in the census - all people, households and overnight visitors.	
It is used to help plan and fund services for your community - services like transport, education and health.	Postcode

Census Outputs

Confidence in the results

- There was a successful field operation for the 2011 Census and Census Coverage Survey. Return rates were good
- ONS is confident that it will meet its national target response rate of 94 per cent and a target response rate of at least 80 per cent in every local authority
- ONS is confident that fewer than 10 per cent of local authorities will be below a 90 per cent response rate
- ONS achieved a Census Coverage Survey response rate of 90 per cent
- Census response rates will be published in the first release

- Established the extent, scope and detail that census users would like to see for the 2011 Census outputs
- A success in terms of the high quality of responses received, and the positive feedback on the proposed outputs for 2011 Census

2011 Census prospectus

- Web-based dynamic prospectus
- Users will be alerted to revisions or updates
- Release schedule for 2011 Census outputs
- 2011 Census geography
- Commissioned tables
- Specialist products outlined
- Data access and dissemination

First release (July 2012)

- Age (single year) by sex for England and for Wales
- Age (5 year bands) for LADs/UAs in E&W All people
- Age (5 year bands) for LADs/UAs in E&W Males
- Age (5 year bands) for LADs/UAs in E&W Females
- Additional summary household estimates table(s)
- Local authority quality assurance information

Second release (November 2012 – February 2013)

- Key Statistics and Quick Statistics
 - Equivalent to 2001 key statistics and univariate tables
 - More detail eg ethnicity full classification output

Third release (March 2013 – June 2013)

• Lower threshold (Output Area) statistics

- Maintain comparability wherever possible
- Expanded UK harmonisation

Local characteristics designed for release at finest geography (equivalent to 2001 CAS tables)

Fourth release (July 2013 – October 2013)

- Upper threshold (MSOA/Ward and above) statistics
 - Maintain comparability wherever possible
 - Expanded UK harmonisation

• Detailed characteristics and themes

(equivalent to 2001 standard tables and theme tables)

Naming convention

2011 Table type	2001 Table type
Key Statistics KS	Key Statistics KS
Quick Statistics QS	Univariate UV
Local Characteristics LC	Census Area Statistics CAS
Detailed Characteristics DC	Standard tables S
Themes T	Standard and CAS theme tables T, CAST
Postcode Estimates	Postcode Headcounts
Armed Forces	Armed Forces
Migration tables	Migration tables

New tables

- 20 per cent increase in standard outputs
- New information collected for the first time in 2011
- Further information on existing topics

Introduction and overview

Census Outputs

Dissemination

Workshop

Summary & conclusions

UK outputs

- An increased volume of UK harmonised tables will be made available for 2011 Census outputs
- The statistical agencies have an agreed aim of providing a single point of access for UK harmonised outputs

Alternative populations

Alternative population bases under consideration include:

- Short-term (3-12 month) immigrant population
- Workplace and workday populations
- Out-of-term population
- Exploration of a majority-of-time population

Multi-dimensional datas ets

- Local authority and above
- Designed on a thematic basis
- Around 10 to 12 dimensions held in cube
- Allows user to design their own table

Small populations

- ONS has decided to develop, in conjunction with users, an innovative new package of census products
- The consultation highlighted the importance of making detailed and accurate data available for small population groups
- A small population is any sub-population distinguished by a particular characteristic eg ethnic group, language and religion

Flow data

- ONS is designing a wide range of specialist products for flows
- These interactions (flows) include:
 - Migration
 - Commuter patterns
 - Enumeration address to second address
 - Second address to workplace address

Microdata

- Series of microdata products:
 - a. Public use microdataset
 - b. Building on the range of SARs produced in
 2001 possibility of increased sample sizes
 - ONS investigating the idea of a heavily perturbed (test) microdataset for users to develop syntax

Data visualisation

Snapshots from the census years: The population of England and Wales, 1911-2011

Source: ONS, Graphic by ONS Data Visualisation Centre, age 90 80 70 60 50 40 male female 30 20 10 0 400 200 200 400 population (thousands) 1911 2011

mouseover the graph for individual age band data

1911 36.1 million 🔲 audio



The triangular shape of the graph is typical of a population with high birth and death rates - there are many more younger people than older people. The Total Fertility Rate the average number of children that would be born to a woman over her lifetime - is 2.8, higher than it is today. Infectious diseases are the main cause of death.

The inward step at the bottom of the graph reflects just how many babies are dying at or shortly after their birth: 110 out of every 1,000 babies died before reaching their first birthday. That's about one in four deaths in the whole population.

Women have a relatively high risk of dying from pregnancyrelated causes. You can see this quite clearly when you compare the shape of the lower half of the female side of the graph with the male side.

Life is short compared to today. A child born in 1911 can expect to live only to their early- to mid-fifties (51 for a boy, 55 for a girl).



Introduction and overview

Census Outputs

Dissemination

Data visualisation (cont)

Snapshots from the census years: 2011 The population of England and Wales, 1911-2011 Source: ONS. Graphic by ONS Data Visualisation Centre. age 90 80 70 voluptatum ex. 60 50 40 male 30 female 20 10 0 400 200 200 400 population (thousands) 1911 2011 mouseover the graph for individual age band data

55.6 million audio



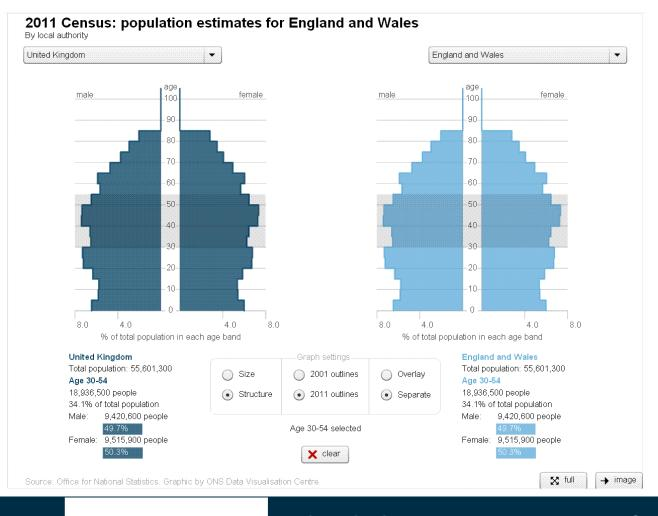
Lorem ipsum dolor sit amet, duo ne assum tation soluta, cu adhuc vidisse detraxit usu, at timeam percipit vel. Ei has elitr vidisse apeirian, adhuc putent ea mei, dico timeam petentium no sea. Dicta nullam detracto eu sea. Sea at augue paulo inciderint. Et novum senserit prodesset sed, per lorem facilisis at. Tempor voluptua voluptatum an sit, meis putent repudiare te sed. In menandri prodesset mei. In quod convenire honestatis vis, ei mea sanctus petentium gubergren. Veritus epicurei ad sed, usu platonem



Census Outputs

Dissemination

Data visualisation (cont)



Introduction and overview

Census Outputs

Dissemination

Workshop

Summary & conclusions

Census Geography prospectus (end of May 2012)

- All the products to be published, their formats, layouts, and what they will be used for
- When they will be published
- How they will be disseminated
- Plus information on Output Area maintenance policy and other geography policies

ONS charging policy

- Any data provided as standard will be made available under the national archive open government licence
- Commissioned tables will be charged for: price list designed for economic recovery of costs involved (price agreed prior to work commencing)
- Commissioned tables will be published on the ONS website
- New prices will be applicable for all commissioned tables (inc. historical censuses)

Windows of 2011 Census releases

	July 2012 first release	Nov 2012 - Feb 2013 second release phases		March 2012 - June 2013 third release phases			July 2013 - Oct 2013 fourth release
		-	2 3	1	2	3	
geography							
England and Wales	single year of age and sex	KS and QS		LC			DC, T and AF
England	single year of age and sex	KS and QS		LC			DC, T and AF
Wales	single year of age and sex 5-yr age bands and sex and	KS and QS		LC			DC, T and AF
regions	household estimates 5-yr age bands and sex and	KS and QS		LC			DC, T and AF
unitary / local authority	household estimates	KS and QS		LC			DC, T and AF
middle layer super output area		KS and QS		LC			DC and T
lower layer super output area		KS and QS		LC			
output area		KS and QS		LC			
2011 wards		KS and	d QS	L	.C		DC and T
health areas			KS and QS		1	.C	DC and T
national parks			KS				DC and T
parishes/communities			KS and QS		1	.C	
parl. constituencies			KS and QS		1	.C	
postcode sectors			KS				
Welsh Gov. electoral areas			KS and QS				

	2001			
Key Statistics (KS)	Key Statistics			
Quick Statistics (QS)	Univariate			
Local Characteristics (LC)	CAS			
Detailed Characteristics (DC)	Standard			
Theme (T)	CAS Theme and Standard Theme			
Armed Forces (AF)	Armed Forces			

Introduction and overview

Census Outputs

Dissemination

Workshop

Summary & conclusions

Staying informed

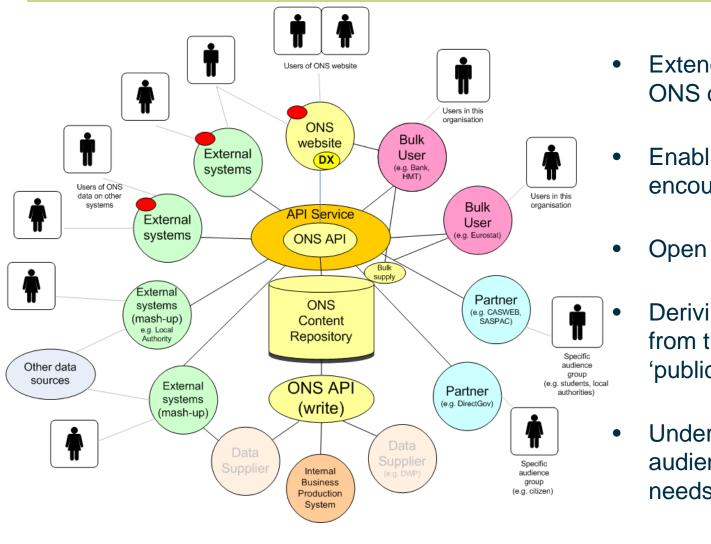
- Prospectus updates register online
- Prospectus email alerts sign-up via the prospectus
- Census News Alerts sign-up via censusnewsalert@ons.gsi.gov.uk





Dissemination of ONS Data - Future Channels and Tools

Getting the data used The big picture

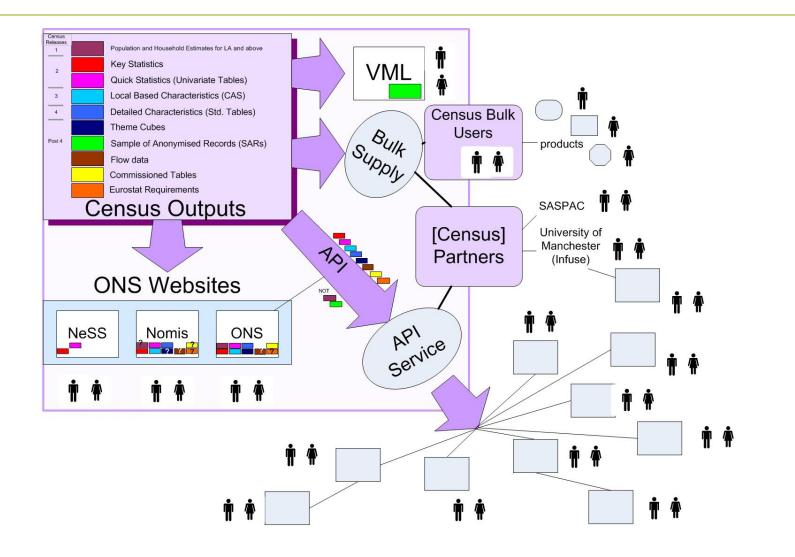


- Extending the reach of **ONS** data
- Enabling and encouraging re-use
- Open data
 - Deriving the full value from the data is a more 'public task'
- Understanding audiences and user needs

Census Outputs

Dissemination

Census Outputs Dissemination - Channels



Introduction and overview

Census Outputs

Dissemination

Census Outputs Dissemination -

Main ONS Website and API

ONS Website

Main dissemination channel for all ONS outputs Will be enhanced to provide additional search & navigation

A Data Explorer will be provided to allow on-line exploration of datasets

• ONS API

Will provide external organisations with direct access to ONS datasets to re-use on their own systems

Census Outputs Dissemination -

Neighbourhood Statistics Service (NeSS)

NeSS

A well established service to a range of users focused on small area statistics, initially with a focus on social exclusion

Provides a range of statistics from ONS and other government departments and allows analysis over space and time

Includes dynamic Neighbourhood Summaries that provide a 'pen picture' of a local areas using a range of statistics

Also has its own API (NeSS Data Exchange)

Census Outputs Dissemination -Nomis

• Nomis

•Externally provided ONS website focused on Labour Market Statistics for local areas, along with range of other data

•Users can:

- Select by variable and geography
- Download data as individual cells or full 'formatted' tables
- create their own variables and custom areas (and share these with other users),
- save regularly used selections
- Also provides an API for Developers

Census Outputs Dissemination -Bulk Supply & Virtual Microdata Library

Bulk Supply

Will provide all tables from a given release on "Hard Media" (disc or hard drive)

Will be provided in XML format and are considering whether a csv format as well

 Virtual Microdata Lab Will provide access to a range of SARS (Sample of Anonymised Records) products building on those produced in 2001

This provides access to a sample of unit level data which has been made anonymous

Census Outputs

Census Release 1 Dissemination

- Release 1 will disseminated on existing ONS website and NeSS
- New Census Homepage will be created linked from main ONS Homepage
- Census Homepage will contain:
 - Statistical Bulletin
 - 5 Reference Tables
 - Local Authority Pack Excel spreadsheet for download allowing selection of individual Local Authority

ONS Dissemination Tools

• ONS will be providing new tools accessible via their website to:

Maximise the use of Census and other ONS data

- Provide an enhanced website to explore ONS statistics more effectively online
- Open up direct access to ONS data for third parties to power their own websites and applications Support the government's transparency policy

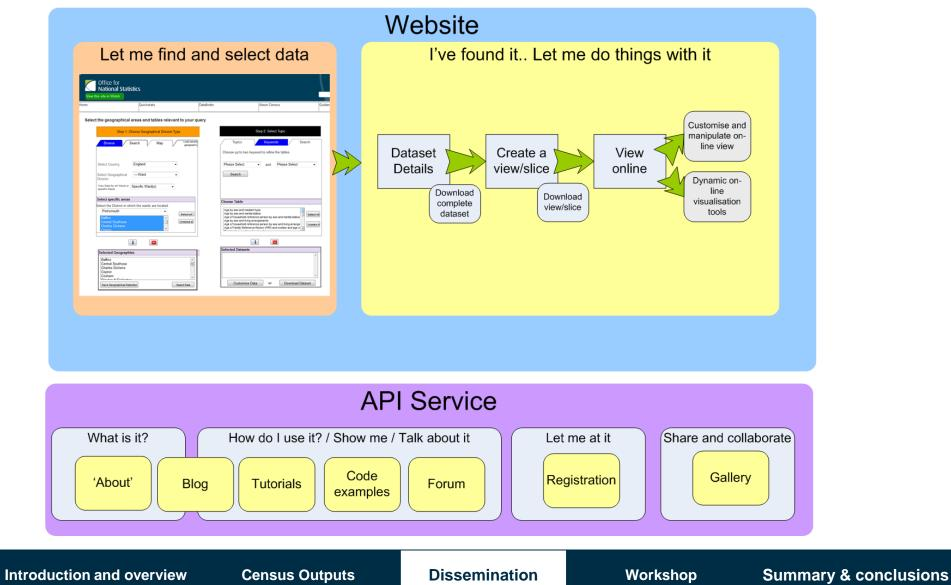
Introduction and overview

Census Outputs

Dissemination

ONS Dissemination Tools –

Overview



ONS Dissemination Tools – Data Explorer

- Data Explorer
 - The data explorer is an online facility to allow users to explore and interrogate datasets made available on the ONS Website
- ONS will be providing a Data Explorer with the following features
 - Navigate to and find datasets
 - Ability to select different levels of geography and geographic areas
 - Ability to filter on variables included in the dataset
 - Ability to view datasets via a browser based on user selections

ONS Dissemination Tools – Application Programming Interface

- Application Programming Interface (API)
 - The API is a mechanism that enables one application to programmatically talk to another application. In this context it enables a third party application (e.g. a website) to programmatically discover and retrieve data from the ONS Content Repository.
- ONS will be providing an API Service with the following features
 - Registration
 - Blog
 - Forum

- Gallery
- Instructions and tutorials
- Enablement tools

How Are We Going to Keep You Informed?

Type of activity	Channels include
Online	ONS website, ONS data dissemination community now available
ONS workshops	Stakeholder road shows (April), Quality assurance tutorials (June)
ONS advisory and working groups	Census advisory groups, web dissemination advisory group, API working group
ONS Newsletters	Census Newsletter, Census e alerts
3 rd party meetings and workshops	Government Statistical Service (GSS), Departmental workshops, Royal Statistical Society (RSS) user forums, Market Research Society
3 rd party conferences and exhibitions	RSS, Local authority research and information association (LARIA), British Society for Population Studies (BSPS), GSS Labour Market group
3 rd party newsletters	LARIA, British Urban and Regional Information Systems Association (BURISA)
Publicity and media	Communications toolkit for stakeholders, case studies, news releases, etc

Census Outputs

Dissemination

How Can You Get Involved?

- We have been showing a number of users of the ONS website draft versions of what our new pages and tools might look like so we can gather and incorporate feedback
- We will also be asking users to test the new online tools before they go live
- We will be providing a beta version of the API in the summer so organisations can start experimenting
- If you are interested in getting involved in testing the changes to the website then please contact:

Stephen.d.kay@ons.gsi.gov.uk

 If you are interested in getting access to the beta API then please contact us:

onsapi@ons.gsi.gov.uk

Next Steps

- Summer 12 beta version of the API will be available for interested parties to test and use
- Autumn 12 pre-launch the ONS API Service to allow users to pre-register find out more about this new tool
- Aligned with Census Release 2 launch of the ONS API and new Data Explorer to support the Census second release

Workshop on census outputs and dissemination

Question	Post it
How do you plan to make innovative use of the census data and what value will it add for you?	PINK
What are the opportunities for you in using the 2011 Census data & planned census dissemination channels?	GREEN
What are the challenges for you in using the data and planned dissemination tools/channels	ORANGE
What does success look like for you?	

Census Outputs

Dissemination

Summary and conclusions

- We are confident that we will achieve the 2011 Census objectives
- Processing and quality assurance are on track for the 1st release in July 2012
- We have an intense period ahead to finalise the results
- Good progress has been made in building the dissemination systems
- We are still open to ideas on analysis and exploitation
- We welcome your help in making the most of the census data

Census Outputs

Dissemination

What comes next?

- May 2012 Census Stakeholder newsletter published
- June 2012 Methodology tutorials
- July 2012 1st release of census data
- November 2012 Advisory group meetings
- November 2012 to February 2013 2nd release of data

Census Outputs

Dissemination



Thanks for your contribution and taking time to attend today's event

Have a safe journey home

Introduction and overview

Census Outputs

Dissemination

Workshop

Summary & conclusions